Sorting and grouping materials

The objects around us are made from materials. Objects can be made of wood, stone, plastic or glass. Our clothes are made from fabrics like wool and cotton.

In this topic we will learn:

- that objects can be made of different materials
- to name and identify some common materials
- that materials can be sorted in different ways
- that materials have different properties and how to describe them
- how to use a key to identify and group objects made of different materials.

Have you noticed that some materials feel different to others?

Which senses help us to find out what a material is like?





Choose two key words from the box above. Write or draw what they mean.

Wood

• Circle the box made of wood.



2 a) Name **three** parts of a house that can be made of wood.

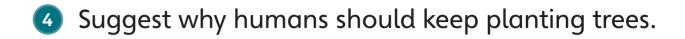
L		2
1.	-	4.

b) Write **six** other things that can be made from wood.

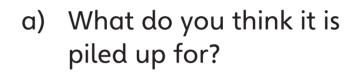
3
,
 Z .

3 Which parts of a tree does wood come from?

and	
uiu	_









b) What can you see on the outside of all these pieces of wood?

6 This piece of wood is very old.



What can you see that shows it is very old?

104

iP_Science_WB_Y1_Unit5 v6.indd 104-105

Stone and glass

① a) Circle **two** objects made of **stone**.



b) List **two** more things that can be made of stone.

I. ______ 2. ____

2 List **four** things at home or at school that are made of **glass**.

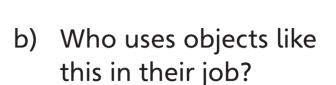
l. _____

2. _____

3. _____

4.

3 a) Circle the **beaker**.





- c) What material are these objects made of?
- 4 This horse's head is made of marble.

It is very old.



- a) What can you see that shows it is very old?
- b) What type of material is marble?
- c) Why is marble a good material to use for making this head?

Fabrics

a) Circle **one** word to describe this wool scarf.

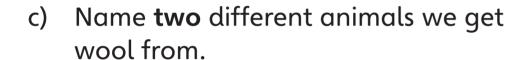


hard

cool

soft shiny

b) In what sort of weather do people wear a **wool** scarf?



2 Draw one tick () in each row of the table to show the texture of the fabrics.

Fabric	Rough?	Smooth?
The second of th		

3 a) Write **cotton** under the ball made of cotton.

b) Write wool under the ball made of wool.



c) Where do we get cotton from?

d) Name **four** things that can be made from cotton.

1.

2. _____

3. _____

, +. _____

108

iP_Science_WB_Y1_Unit5 v6.indd 108-109 09/01/2023 12:50

Plastic



b) Write wood above the chair made of wood.



- c) Write **fabric** above a chair with fabric cushions.
- d) Circle the **softest** chair.
- 2 a) What is most plastic made from?
 - b) Describe the texture of plastic.
 - c) What colour are plastic objects?











b) Write **one** reason why plastic is **good** for making bottles and **one** reason why it is **not good**.

Plastic bottles are **good** because

Plastic bottles are **not good** because

c) Draw some other objects that are made of plastic.

Metal

Draw lines to match each material with something that it is used to make.

metal •




fabric



wood



stone



plastic



2 Circle **two** words that best describe this metal foil.



hard rough shiny dull smooth

3 Put **one** or **two** ticks () **in each row** of the table to show whether the object is **rough** or **made of metal** or **both**.

Object	Rough?	Metal?

II2 II3

iP_Science_WB_Y1_Unit5 v6.indd 112-113 09/01/2023 12:5

Sorting materials

Put one, two or three ticks (✓) in each row of the table to show whether the object is soft, green or shiny.

The first one has been done for you.


Object	Soft?	Green?	Shiny?
	√	✓	

Use these objects again on the next page.

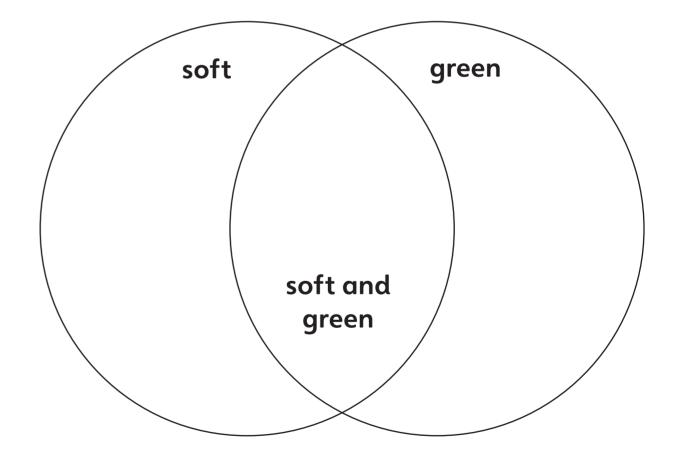
2 a) Draw shiny objects from the table in here.

shiny

b) Draw **one** more shiny object.



3 a) Draw the soft objects and the green objects in here.



b) Draw **one** more object in each section.

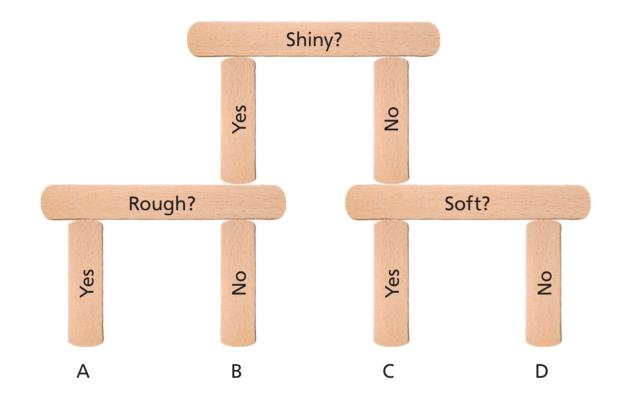
115

114

iP_Science_WB_Y1_Unit5 v6.indd 114-115

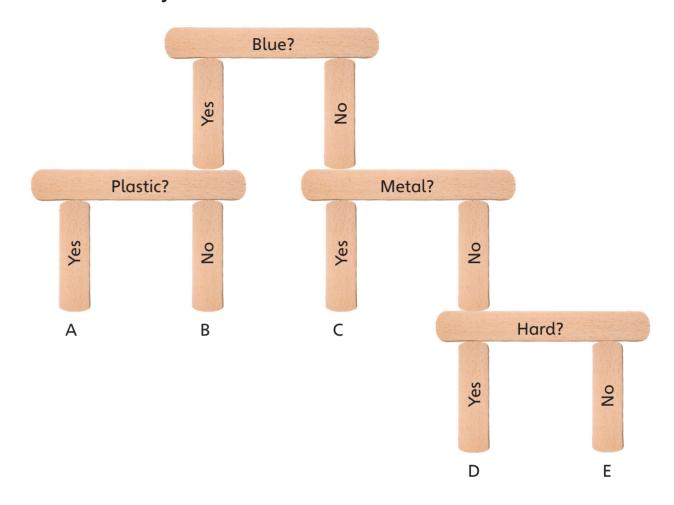
Using a key for materials

Use the key to write the correct letter under each object.





2 Use the key to write the correct letter under each object.





iP_Science_WB_Y1_Unit5 v6.indd 116-117

What have I learned?

 I know that objects can be made of different materials. I can name and identify some common materials.

I can list six different materials that things can be made of.

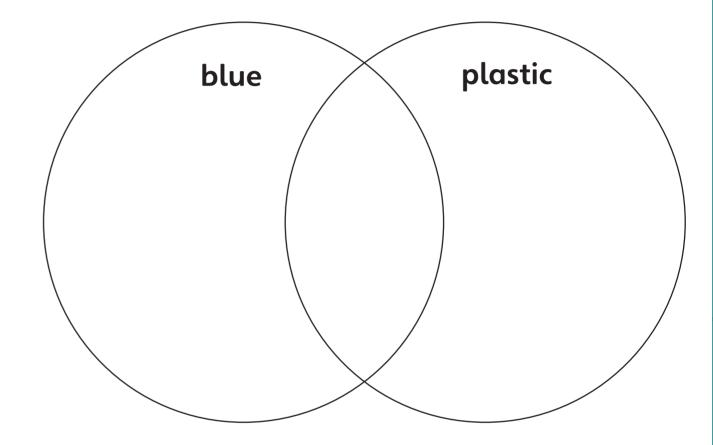
l. ______ 2. ____

2 I understand that materials have different properties, and I can describe them.

I can write one or more words to describe three materials.

material word or words to describe it 3 I understand that materials can be sorted in different ways.

I know this because I can draw some objects in these circles.



I can use a key to identify and group objects made of different materials.

I know this because I can answer yes or _____ to questions about the properties of different materials.

118